Total solutions for preparation of histidine-tagged proteins





Cytiva offers a wide range of products for convenient and flexible purification of histidine-tagged proteins produced in prokaryotic and eukaryotic expression systems. Five categories of chromatography media (resins) are available — Ni Sepharose™ High Performance (HP), Ni Sepharose 6 Fast Flow (FF), His Mag Sepharose Ni, which are precharged with nickel ions, TALON® Superflow™ (precharged with cobalt ions), Ni Sepharose excel, His Mag Sepharose excel (precharged with nickel ions very strongly bound to the chelating ligand), and uncharged IMAC Sepharose HP and IMAC Sepharose 6 FF. These media are available in a range of prepacked formats for convenience.

Cytiva's products for histidine-tagged protein purification offer the following benefits:

- Flexible choice of uncharged or nickel/cobalt precharged media
- High protein binding capacity with low leakage of nickel or cobalt ions
- Range of products covers purification of tagged proteins from prokaryotic and eukaryotic expression systems
- Different formats allow screening, capture purification, and scale-up

Use the workflow on page 3 to locate the right product for your needs on the pages of this guide.



Select your product category



Precharged Ni Sepharose products

Ni Sepharose High Performance (HP), Fast Flow (FF), and His Mag Sepharose Ni media are precharged with Ni²⁺ ions for convenience. These media provide high binding capacity combined with lower leakage of Ni²⁺ ions compared to products from other suppliers*, which ensures reliable capture of histidine-tagged proteins with high repeatability between runs.

Ni Sepharose HP has a high protein binding capacity and the small bead size ensures high-performance purification and minimal sample dilution. Ni Sepharose HP is available in lab packs and prepacked HisTrap™ HP columns, as well as His SpinTrap™ columns for small-scale purification (minipreps) by centrifugation and His MultiTrap™ HP 96-well plates for high-throughput screening and parallel purification.

Ni Sepharose 6 FF has high protein binding capacity, which converts to lower costs per prep as a result of the lower medium requirement. The flow properties of the highly cross-linked agarose matrix make it an excellent choice for purification scale-up.

Ni Sepharose 6 FF is available in bulk packs for batch purification and scale-up. The medium is also available in prepacked His MultiTrap FF 96-well filter plates for screening purposes and His GraviTrap™ columns for convenient and reproducible gravity-flow preparations. To enable reliable scale-up, Ni Sepharose 6 FF is available in HisTrap FF columns that can be connected in series, as well as larger HisPrep™ FF 16/10 columns when greater capacity is needed. Purification can be performed directly from unclarified lysates using HisTrap FF crude, His GraviTrap, His SpinTrap, and His MultiTrap columns and 96-well plates. This allows fast purifications and reduces sample preparation time, which minimizes degradation of sensitive target proteins by proteases present in the cell lysate. For process development, prepacked HiScreen™ Ni FF columns with 10 ml bed heights are used. These columns can be connected in series for increased capacity.

His Mag Sepharose Ni consists of Sepharose based magnetic beads designed for small-scale purification and expression screening of histidine-tagged proteins. These visible and dense beads allow convenient capture and simplified handling of histidine-tagged proteins using a magnetic rack.

Ni Sepharose excel and **His Mag Sepharose excel** are IMAC media designed for screening and purification of histidine-tagged proteins secreted into eukaryotic cell culture supernatants. Find out more about Ni Sepharose excel and His Mag Sepharose excel on page 7.

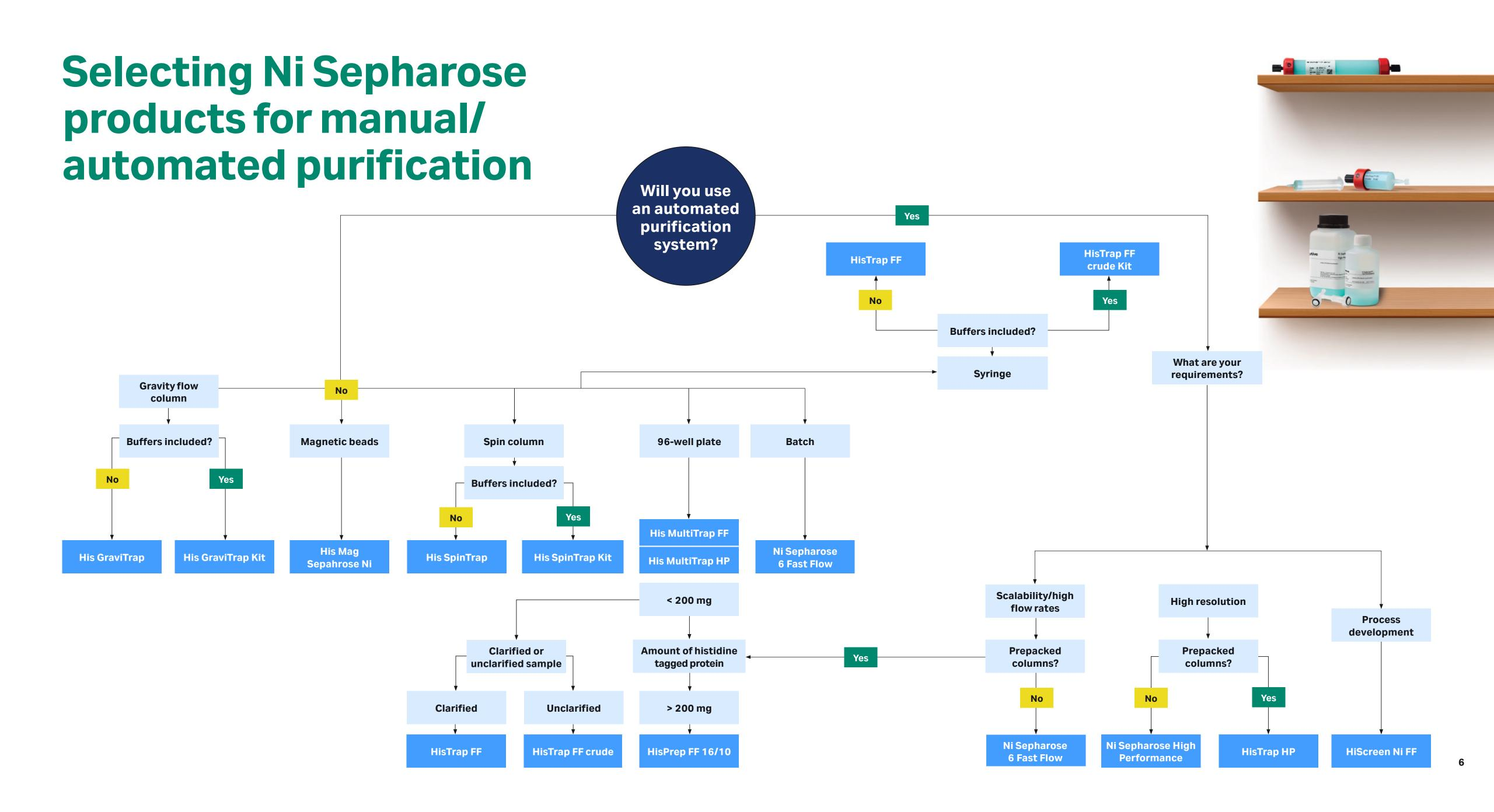
* See Data files 18-1174-40, 11-0008-86, 28-4041-05, 28-9797-23, and 28-4041-06 for details.



Product	Product code no.	Data file code no.	Pack size	Approx. protein binding capacity*	High- throughput screening	Minipreps	Batch/Gravity flow	Syringe compatible	Scale-up	ÄKTA™ system compatibility		Magnetic separation
Ni Sepharose	17-5268-01	18-1174-40	25 ml	40 mg/ml	•			-		•		
High Performance	17-5268-02		100 ml		•					•		
His MultiTrap HP	28-4009-89	11-0036-63	4 × 96-well filter plates	1000 µg/well	•	•						
His SpinTrap	28-4013-53	28-4046-59	50 × 100 μl	750 μg/column	•	•						
His SpinTrap Kit¶	28-9321-71	28-4046-59	50 × 100 μl	750 μg/column	•	•						
HisTrap HP	17-5247-01	18-1174-40	5 × 1 ml	40 mg/column						•		
_	17-5247-05		100 × 1 ml [§]							•		
	17-5248-01	18-1174-40	1 × 5 ml	200 mg/column						•		
	17-5248-02		5 × 5 ml							•		
	17-5248-05		100 × 5 ml [§]							•		
Ni Sepharose 6 Fast Flow	17-5318-06	11-0008-86	5 ml	40 mg/ml	•	•	•		•	•		
	17-5318-01		25 ml		•	•	•		•	•		
	17-5318-02		100 ml		•	•	•		•	•		
•••	17-5318-03	•	500 ml		•	•	•		•	•		
His Mag Sepharose Ni	28-9673-88		2 × 1 ml	50 mg/ml	•							•
	28-9673-90		5 × 1 ml		•							•
	28-9799-17	•	10 × 1 ml		•							•
His MultiTrap FF	28-4009-90	11-0036-63	4 × 96-well filter plates	800 μg/well	•	•						
His GraviTrap	11-0033-99	11-0036-90	10 × 1 ml	40 mg/column			•					
His GraviTrap Kit [‡]	28-4013-51	11-0036-90	20 × 1 ml	40 mg/column			•					
HisTrap FF	17-5319-01	11-0008-86	5 × 1 ml	40 mg/column				•		•		
	17-5319-02		100 × 1 ml [§]					•		•		
_	17-5255-01	11-0008-86	5 × 5 ml	200 mg/column				•		•		
	17-5255-02		100 × 5 ml [§]					•		•		
HisTrap FF crude	11-0004-58	11-0012-37	5 × 1 ml	40 mg/column				•		•		
	11-0004-59	•	100 × 1 ml [§]					•		•		
_	17-5286-01	11-0012-37	5 × 5 ml	200 mg/column				•		•		
	17-5286-02		100 × 5 ml [§]					•		•		
HisTrap FF crude Kit [†]	28-4014-77	11-0012-37	3 × 1 ml	40 mg/column				•				
HiScreen Ni FF	28-9782-44	28-9305-81	1 × 4.7 ml	40 mg/column					•	•	•	
HisPrep FF 16/10	28-9365-51	11-0008-86	1 × 20 ml	800 mg/column					•	•		
Buffer kit												
His Buffer Kit	11-0034-00	11-0036-90				•	•	•				

^{*} Protein-dependent

[†] Includes buffer stock solutions for approximately 10 preps using a syringe † Includes buffer stock solutions for approximately 20 preps ¶ Includes buffer stock solutions for approximately 50 preps § Available by specific customer order



Ni Sepharose excel products

Purification from eukaryotic cell culture supernatants

Traditionally, IMAC purification of histidine-tagged proteins secreted into eukaryotic cell culture supernatants often leads to stripping of the immobilized metal ions during sample application. This results in low or no binding of the target protein. Purification is further complicated by the fact that the target protein concentration is low, which results in large sample volumes. To overcome these problems, extensive sample pretreatment is required, such as buffer exchange by dialysis in combination with concentration procedures. Such pretreatment is often time-consuming and potentially harmful to sensitive proteins.

Ni Sepharose excel is a novel IMAC medium precharged with nickel ions that are bound very strongly. Ni Sepharose excel is designed primarily for capture and purification of histidine-tagged proteins secreted into eukaryotic cell culture supernatants, such as from insect cells or CHO cells. The medium is also suitable for purification of histidine-tagged proteins originating from other samples causing nickel stripping. Ni Sepharose excel is available in lab packs for scale-up and packing in chromatography columns such as Tricorn™, XK, or HiScale™ columns as well as in prepacked HisTrap excel columns, which allow purification of unclarified lysates when used with chromatography systems.

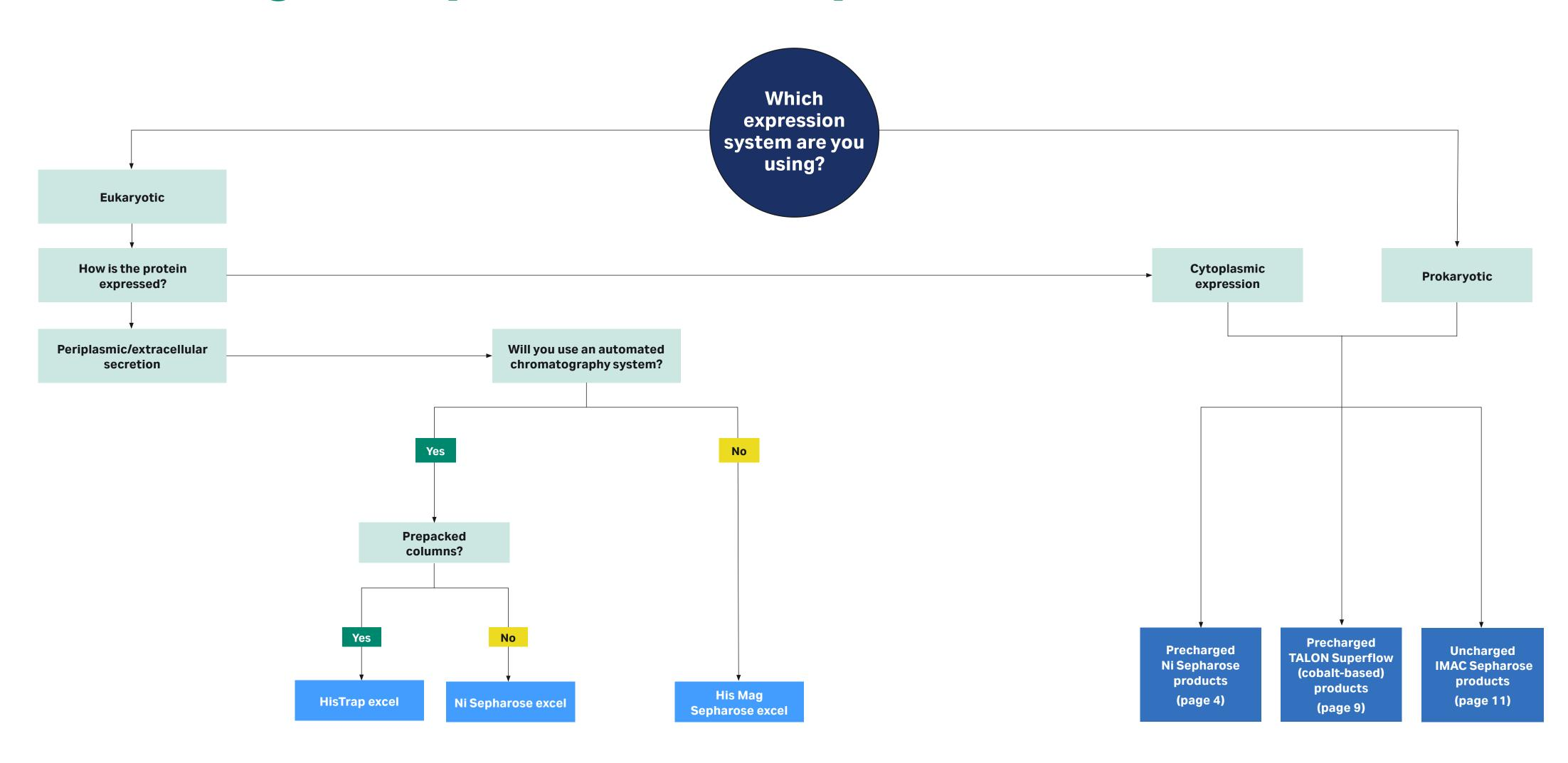
His Mag Sepharose excel are Sepharose based magnetic beads designed for small-scale purification and expression screening of histidine-tagged proteins. These visible and dense beads allow convenient capture and handling of histidine-tagged proteins using a magnetic rack.

Product	Product code no.	Data file code no.	Pack size	Approx. protein binding capacity*	High- throughput screening	Minipreps	Batch/Gravity flow	Syringe compatible	Scale-up	ÄKTA system compatibility
Ni Sepharose excel	17-3712-01	29-0168-49	25 ml	10 mg/ml	•		•		•	
	17-3712-02		100 ml		•		•		•	
	17-3712-03		500 ml		•		•		•	
HisTrap excel	17-3712-05	29-0168-49	5 × 1 ml	10 mg/column				•		•
	17-3712-06		5 × 5 ml	50 mg/column				•		•
His Mag Sepharose excel	17-3712-20	29-0168-49	2 × 1 ml	10 mg/ml	•	•				
	17-3712-21		5 × 1 ml		•	•				
	17-3712-22		10 × 1 ml		•	•				

^{*} Protein-dependent



Selecting Ni Sepharose excel products



Precharged TALON Superflow (cobalt-based) products

TALON Superflow is a cobalt-based IMAC medium offering an alternative selectivity compared to nickel-charged media. It is the first-choice precharged medium when target protein purity is more important than target protein yield. TALON Superflow binds polyhistidine-tagged proteins with enhanced selectivity and exhibits a reduced affinity for host proteins giving lower background. The medium is suitable for IMAC purification of histidine-tagged proteins when Ni²⁺ is not the optimal choice of metal ion. It is appropriate for purifying proteins under native or denaturing conditions and allows use of imidazole concentrations in sample, wash and elution buffers that are typically lower than those used with nickel-based media.

TALON Superflow is available in lab packs for batch purification and scale-up and in versatile prepacked formats including His MultiTrap TALON 96-well filter plates for screening/parallel purification, His SpinTrap TALON for minipreps, and His GraviTrap TALON columns for reproducible gravity-flow preparations. HisTrap TALON crude columns enable direct loading of unclarified cell lysates for fast and convenient purification of histidine-tagged proteins.

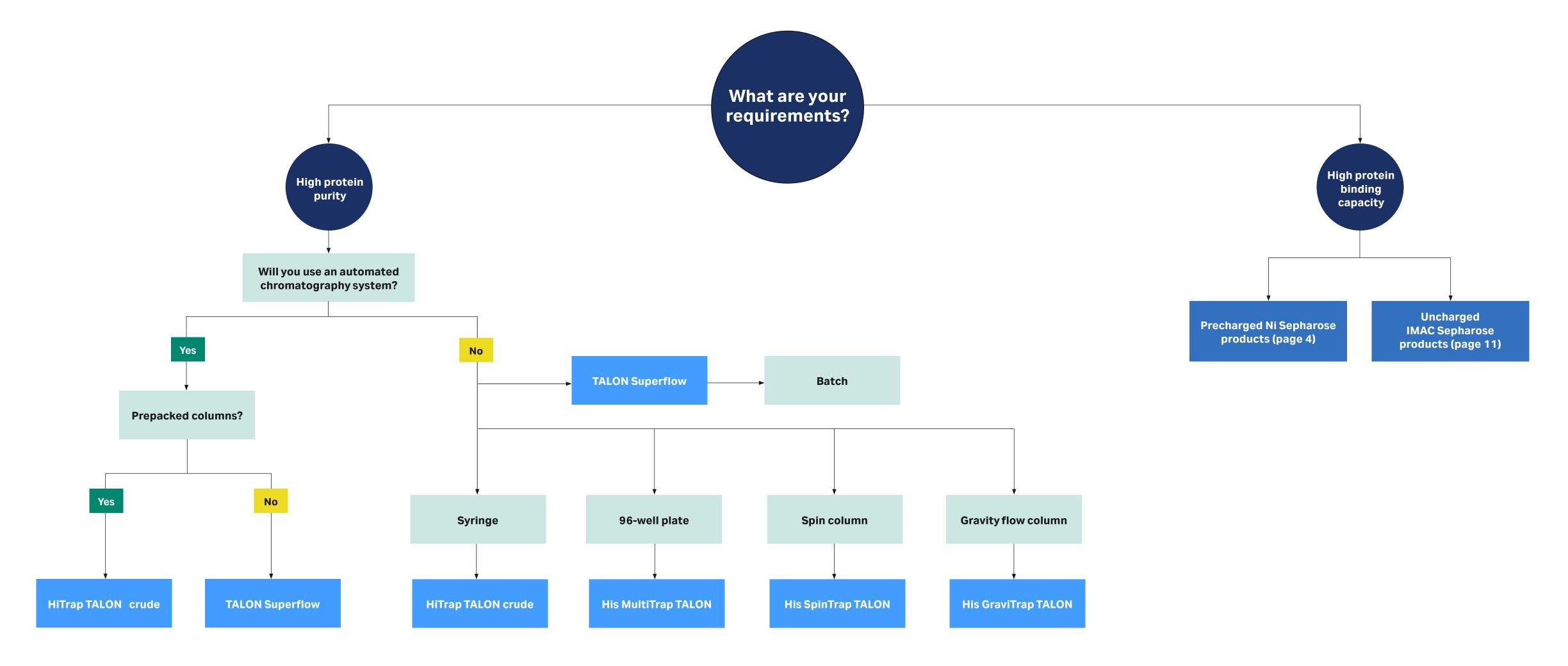
Product	Product code no.	Data file code no.	Pack size	Approx. protein binding capacity*	High- throughput screening	Minipreps	Batch/ Gravity flow	Syringe compatible	Scale-up	ÄKTA system compatibility
TALON Superflow	28-9574-99	29-0168-49	10 ml	20 mg/ml	•		•		•	
	28-9575-02		50 ml	20 mg/ml	•		•		•	
His MultiTrap TALON	29-0005-96	28-9664-10	4 × 96-well plates	up to 1 mg/well	•	•				
His SpinTrap TALON	29-0005-93	28-9664-10	50 × 100 μl	up to 1 mg/column	•	•				
His GraviTrap TALON	29-0005-94	28-9664-10	10 × 1 ml	up to 15 mg/column			•			
HiTrap™ TALON crude	28-9537-66	28-9664-10	5 × 1 ml	20 mg/column				•		•
	28-9538-05		100 × 1 ml [†]	20 mg/column				•		•
	28-9537-67		5 × 5 ml	100 mg/column				•		•
	28-9538-09	•	100 × 5 ml [†]	100 mg/column				•		•

^{*} Protein-dependent

[†] Available by specific customer order



Selecting TALON Superflow products for manual/automated purification



Uncharged IMAC Sepharose products

Immobilized metal ion affinity chromatography (IMAC) exploits a molecule's affinity for chelated metal ions. The amino acid histidine present in many proteins forms complexes with transition metal ions such as Co^{2+} , Cu^{2+} , Zn^{2+} , Ni^{2+} , and Fe^{3+} . Media with a suitable immobilized metal ion will therefore selectively retain proteins with exposed histidine residues. Exposed cysteine and tryptophan residues may also be involved in the binding to an immobilized metal ion but their contribution to the binding is much lower than the contribution from exposed histidine residues.

IMAC Sepharose HP medium is supplied free of metal ions. The medium can be charged with a metal ion of choice, which allows screening to select the most suitable metal ion and purification conditions for specific histidinetagged and untagged target proteins. IMAC Sepharose HP ensures low sample dilution and excellent separation. The small bead size of the Sepharose HP matrix allows high-performance purifications. The medium is available in lab packs and in prepacked HiTrap IMAC HP columns.

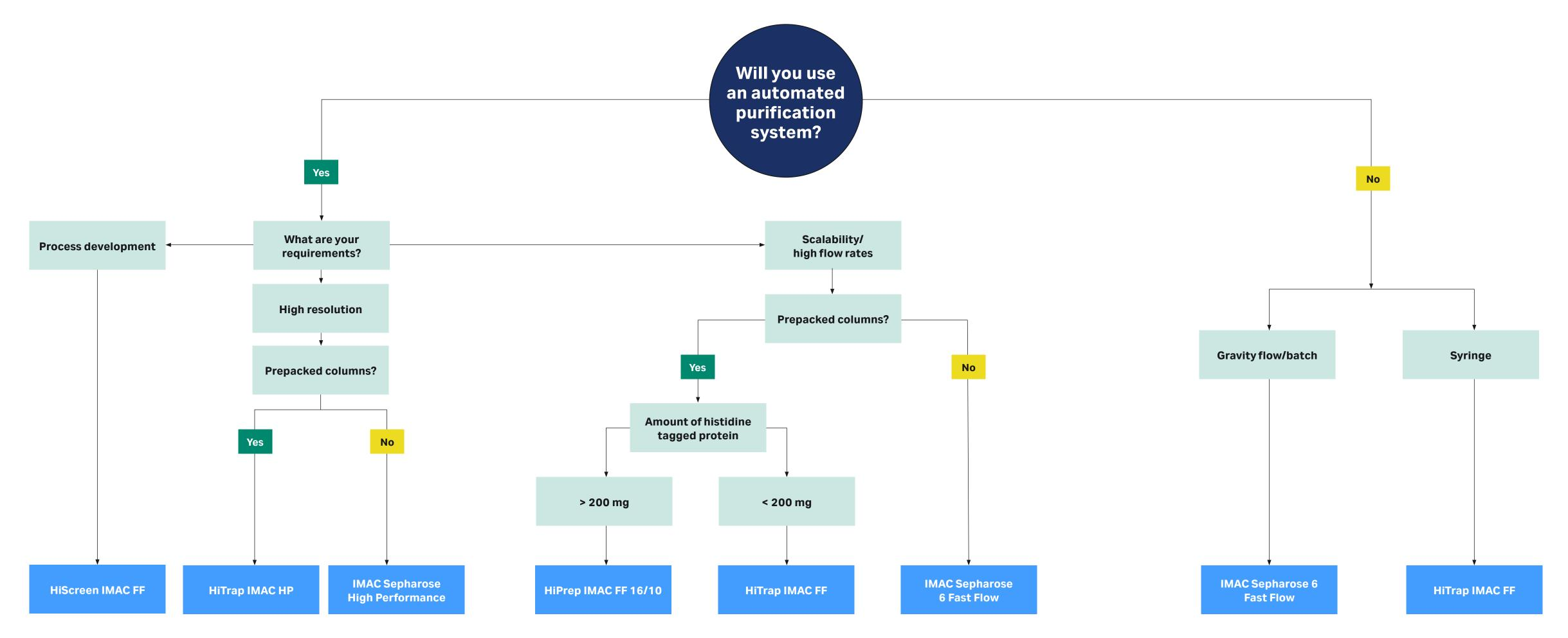
IMAC Sepharose 6 FF is an uncharged medium for screening for optimal purification conditions and scaling up purification of histidine-tagged and untagged proteins. The medium is supplied ready for charging with metal ions. The excellent flow properties of IMAC Sepharose 6 FF allow easy scale-up and the medium is also available in convenient, prepacked HiTrap IMAC FF columns. Further scale-up can be achieved with HiPrep™ IMAC FF 16/10, 20 ml columns. For process development, prepacked HiScreen IMAC FF columns with 10 ml bed heights are used. These columns can be connected in series for increased capacity.



Product	Product code no.	Data file code no.	Pack size	Approx. protein binding capacity*	High- throughput screening	Minipreps	Batch/Gravity flow	Syringe compatible	Scale-up	ÄKTA system compatibility	Process development
Uncharged IMAC Sepharose											
IMAC Sepharose High	17-0920-06	28-4041-05	25 ml	40 mg/ml (Ni ²⁺)*	•				•	•	
Performance	17-0920-07		100 ml		•				•	•	
HiTrap IMAC HP	17-0920-03	28-4041-05	5 × 1 ml	40 mg/column (Ni ²⁺)*					•	•	
	17-0920-05		5 × 5 ml	200 mg/column (Ni ²⁺)*					•	•	
IMAC Sepharose 6 Fast Flow	17-0921-07	28-4041-06	25 ml	40 mg/ml (Ni ²⁺)*	•	•	•		•	•	
	17-0921-08		100 ml	25 mg/ml (Cu ²⁺)*	•	•	•		•	•	
				15 mg/ml (Zn²+)*							
HiTrap IMAC FF	17-0921-02	28-4041-06	5 × 1 ml	40 mg/column (Ni ²⁺)*				•	•	•	
	17-0921-04		5 × 5 ml	200 mg/column (Ni ²⁺)*				•	•	•	
				125 mg/column (Cu ²⁺)*							
				75 mg/column (Zn ²⁺)*							
HiPrep IMAC FF 16/10	28-9365-52	28-4041-06	1 × 20 ml	800 mg/column (Ni ²⁺)*					•	•	
				500 mg/column (Cu ²⁺)*							
				300 mg/column (Zn ²⁺)*							
HiScreen IMAC FF	28-9505-17	28-9305-81	1 × 4.7 ml	40 mg/column (Ni ²⁺)*					•	•	•
				15 mg/column (Zn ²⁺)**							
				25 mg/column (Cu ²⁺)**							
Buffer kit											
His Buffer Kit	11-0034-00	11-0036-90				•	•	•			

^{* (}Histidine)6-tagged proteins, protein-dependent** Untagged protein, protein-dependent

Selecting IMAC Sepharose products for manual/automated purification



cytiva.com/protein-purification

Cytiva and the Drop logo are trademarks of Global Life Sciences IP Holdco LLC or an affiliate. ÄKTA, GraviTrap, HiPrep, HiScale, HiScreen, HisPrep, HisTrap, HiTrap, MultiTrap, SpinTrap, Sepharose, and Tricorn are trademarks of Global Life Sciences Solutions USA LLC or an affiliate doing business as Cytiva.

Superflow is a trademark of Sterogene Bioseparations Inc. TALON is a registered trademark of Clontech Inc. All third party trademarks are the property of their respective owners.

IMAC Sepharose products and Ni Sepharose products. Purification and preparation of fusion proteins and affinity peptides comprising at least two adjacent histidine residues may require a license under US patent numbers 5,284,933 and 5,310,663, and equivalent patents and patent applications in other countries (assignee: Hoffman La Roche, Inc). IMAC Sepharose products, Ni Sepharose products and Fe Sepharose products. These products are sold under a license from Sigma-Aldrich under patent number EP 1277616 (Metal chelating compositions) and equivalent patents and patent applications in other countries.

© 2020 Cytiva

All goods and services are sold subject to the terms and conditions of sale of the supplying company operating within the Cytiva business. A copy of those terms and conditions is available on request. Contact your local Cytiva representative for the most current information.

For local office contact information, visit cytiva.com/contact

CY12758-27Aug20-SG



