# **ReadyToProcess** WAVE™ 25

#### **BIOREACTOR SYSTEMS**

The single-use ReadyToProcess WAVE™ 25 rocking bioreactor system is a reliable and intuitive cell culture system for working volumes up to 25 L (Fig 1). The system is based on a well-known rocking technology that provides mixing and aeration to the culture, which is maintained in an inflated, disposable Cellbag™ bioreactor cultivation chamber.

With ReadyToProcess WAVE™ 25, the rocking technology is enhanced with features such as advanced sensors and intelligent control strategies. System operation is easily managed via the intuitive and user-friendly UNICORN™ system control software. The system is designed for fast installation and convenient handling, and it delivers a reliable and accurate performance suitable for research, process development, and manufacturing operations.

#### ReadyToProcess WAVE™ 25 offers the following benefits:

- Robust and reliable performance
- Intelligent and accurate process control
- Designed for ease of use
- Flexible operations with possibility of use in single or dual culture mode
- · Suitable for manufacturing in a regulated environment

### System benefits

#### Robust and reliable performance

ReadyToProcess WAVE™ 25 is designed to make hardware, consumables, and software work together in an integrated manner. The system has been tested in real applications for reliable performance. To decrease the risk for data losses, the system comprises two, mirrored, solid-state drives for data storage.

#### Intelligent and accurate process control

The system is equipped with advanced sensors and automated controllers for temperature, liquid handling, pH, and dissolved oxygen (DO). The system dynamics have been methodically characterized and the results used to create a library of predefined control parameters tailored for different cultivation



Fig 1. ReadyToProcess WAVE™ 25 bioreactor system.

volumes. The system can automatically determine suitable parameters for a run, a feature that facilitates fast start-up and enables accurate and stable control.

#### Easy to use

ReadyToProcess WAVE<sup>TM</sup> 25 system is designed for ease of use. Cellbag<sup>TM</sup> bioreactor attachment is straightforward and system operation is conveniently managed with the UNICORN<sup>TM</sup> software, with menus and process pictures that are easily accessible and interpretable. The harvest operation is facilitated by an innovative tilt function that avoids the need for heavy lifting.

# Flexible operations with possibility of use in single or dual culture mode

With ReadyToProcess WAVE<sup>™</sup> 25, one or two cultures can be run at the same time with high control accuracy. When dual mode is used, two cultivations can be run using the same or different bag sizes and/or working volumes. Parameters such as temperature, pH, and DO can be controlled independently in the two Cellbag<sup>™</sup> bioreactors. Separate pump units control liquid addition and/or removal, for example, to enable tailored feeding strategies, base addition, or perfusion in the two parallel cultures.



# Suitable for manufacturing in a regulated environment


ReadyToProcess WAVE™ 25 is designed to meet the demands and standards that are required in a regulated environment. The documentation is extensive and includes material certificates, system specifications, installation and operational qualification (IQ/OQ) protocols, and a detailed user manual. The UNICORN™ software is suitable for use in a manner that complies with 21 CFR Part 11 and Good Automated Manufacturing Practice (GAMP™) 5.

### System overview

#### ReadyToProcess WAVE™ 25 system components

The ReadyToProcess WAVE™ 25 system consists of a rocker, CBCU gas mixers, and pumps, all operated by the UNICORN™ software installed on a client computer. The rocker is the main

unit and is used together with a tray and a disposable Cellbag™ bioreactor. When operated in dual culture mode, culturing can be performed in two separate Cellbag™ bioreactors simultaneously, although controlled separately. The rocker has multiple functions, amongst them including temperature control, culture mixing, and weight measurement. The CBCU contains a gas mixer that delivers gas of a defined composition to the culture and is used together with the optical sensors of the Cellbag™ bioreactor for online control of culture pH and DO. Liquid is delivered accurately to the culture by ReadyToProcess™ Pump 25. The pump unit has a flow range covering multiple applications, from additions of feed and base to perfusion culturing. Up to two CBCU gas mixers and up to three pump units can be connected to ReadyToProcess WAVE™ 25. An overview of the ReadyToProcess WAVE™ 25 system s shown in Figure 2. The individual components are described in detail below.



#### System setup and integration of subunits

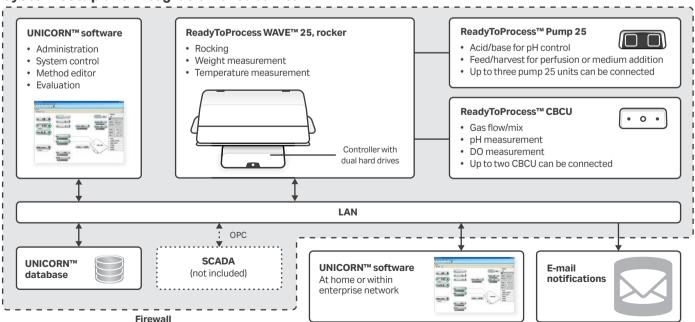


Fig 2. ReadyToProcess WAVE™ 25 system overview. The System Control module on the client computer is used to start and monitor the cultivation process. One UNICORN™ client can control up to three ReadyToProcess WAVE™ 25 systems simultaneously. SCADA = supervisory control and data acquisition, OPC = open platform communications, LAN = local area network.

#### ReadyToProcess WAVE™ 25, rocker

The rocker is the main hardware unit of the system and provides mixing through the rocking, reliable temperature measurement from integrated sensors, and accurate weight measurement from integrated load cells. The ergonomic design makes handling convenient and easy. The ability to handle the bioreactor in a tilt position facilitates sampling and harvest (Fig 3). The minimal footprint facilitates placement when space is limited.



Fig 3. (A) The ergonomic design makes activities such as sampling and harvest convenient and easy. (B) ReadyToProcess WAVE™ 25 in tilt position.

#### Trays and lids

Trays are available in three different sizes for culturing of up to 5 L, 10 L, and 25 L, respectively. The trays are easily attached to the rocker when in the tilt position. A snap lock mechanism allows Cellbag™ bioreactors to be correctly installed and rapidly changed (Fig 4). To protect light-sensitive components of the culture medium and to prolong the life of the optical sensors, lids are available for all tray sizes.



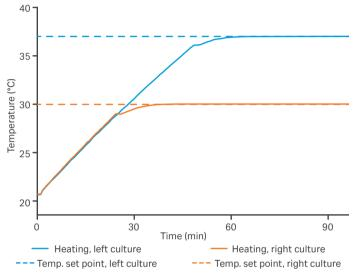
Fig 4. The tray has an easy lock mechanism for convenient and proper attachment of Cellbag™ bioreactors.

#### Temperature control

Efficient and evenly distributed heating is provided by the tray heater plate. The temperature control is managed by sensors that are integrated in the rocker base unit to enable reliable temperature measurement and to minimize the need for calibration when changing trays (Fig 5). To minimize the risk for overheating, heating is only enabled when the rocker is in motion. For accurate, stable, and fast temperature control, the heater power output is automatically adjusted based on the Cellbag™ bioreactor size and content weight. Temperature control in two separate Cellbag™ bioreactor cultures when using the dual functionality is shown in Figure 6.



**Fig 5.** Integrated temperature sensors for convenient handling and reliable temperature control.



**Fig 6.** Temperature is accurately controlled independently in two separate 5 L cultures using the dual functionality (ambient temperature 22°C).

#### Mixing and gas transfer

The adjustable rocking parameters are speed, angle, and motion. The parameter settings, in combination with the cell culture volume, affect the mixing and gas transfer rate in the Cellbag™ bioreactor. The speed parameter determines the number of rocking cycles per minute, and the angle parameter relates to the tray's degree of tilting at the turning points. The motion parameter determines the acceleration profile. The lowest motion parameter setting, 15%, gives an almost constant speed throughout the rocking cycle. In contrast, the highest setting, 100%, gives a faster speed in the middle of the cycle and slower at the turning points. Whereas oxygen transfer coefficient increases with increasing rocking speed and angle, the rocking motion pattern only has a minor effect on the oxygen transfer rate (Fig 7).

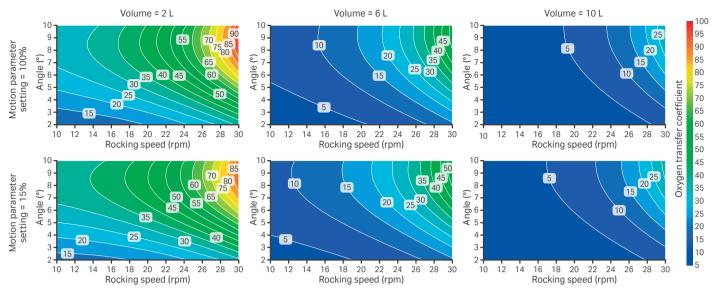


Fig 7. 4D contour plot of the oxygen transfer coefficient at the highest (100%) and lowest (15%) rocking motion parameter settings.

#### Weight measurement

Load cells integrated in the rocker provide accurate and continuous weight measurement of the culture and eliminate the need for external scales. In dual mode, separate weight measurements are provided for each Cellbag™ bioreactor. The load cells communicate with the system control function for proper media handling and tailored regulation of pH and temperature. The weight measurement functionality is also used for automatic calibration of the pumps in perfusion cultures. An adjustable foot enables equal weight distribution between the load cells even on nonlevel surfaces, for increased precision of the weight measurement.

#### Data storage and communication

Data and control parameters from the cell culture run are stored on two independent, mirrored, solid-state drives integrated in the rocker. Thus, once cultivation has been started and data from the instrument modules have been collected, the run can continue without the need for a network connection. The use of two solid-state drives enables culturing without losing any data even if only one drive is functional. After a run, data is stored in a UNICORN™ database on an external computer. For facilitated integration into a larger manufacturing operation, the rocker also contains software for enabling direct communication with the system via an open platform communication (OPC) link.

#### ReadyToProcess™ CBCU

The ReadyToProcess<sup>TM</sup> CBCU gas mixer is a compact unit with multiple functions. The unit is primarily used for providing gas to the culture and for monitoring of pH and DO. The unit contains a mass flow controller, sensors for gas pressure and  $O_2$  and  $CO_2$  concentrations, and transmitters for pH and DO (Table 1).

**Table 1.** ReadyToProcess™ CBCU gas mixer overview

Feature	Description
CO <sub>2</sub> /O <sub>2</sub> /air mix controller	Depending on the configuration, air is mixed with ${\rm CO_2}$ and/or ${\rm O_2}$ according to the set-points. Nitrogen can be used instead of air for maintaining a low oxygen environment for near-anaerobic applications.
Gas flow controller	The gas-mix flow is measured and controlled by a mass flow controller (MFC). A correct volumetric flow is achieved by compensation for CO₂ concentration. Quick filling of gas into the Cellbag™ bioreactor, enabled by the fast-fill function, significantly reduces start-up time. An alarm will inform the user if pressure sensors detect under or overpressure at the gas inlets or within the Cellbag™ bioreactor.
pH measurement	The pH is measured with optical pH sensors preinstalled in Cellbag™ bioreactors of pHOPT type. The sensor is connected to the CBCU via an optical fiber cable.
DO measurement	The DO level is measured with optical DO sensors preinstalled in Cellbag™ bioreactors of DOOPT type. The sensor is connected to the CBCU via an optical fiber cable.

Three CBCU configurations are available:

- CO<sub>2</sub>, O<sub>2</sub>, and pH
- CO<sub>2</sub>, O<sub>2</sub>, and DO
- CO<sub>2</sub>, O<sub>2</sub>, pH, and DO

The most suitable CBCU configuration will depend on the specific application.

#### ReadyToProcess™ Pump 25

The ReadyToProcess™ Pump 25 is a peristaltic unit incorporating two roller pumps for feed, harvest, and pH control. The pump design makes tubing installation convenient and easy. Tubing sizes from 0.5 mm (1/50") to 4.8 mm (3/16") internal diameter can be used to support flow rates from 0.07 to 100 mL/min. Flow rate is regulated by weight feedback from the scale and is controlled by automatic adjustments of the pump speed. Manual adjustment of the flow rate is also possible.

Up to three pump units with a total of six pump heads can be connected to the rocker. Up to six pump roles can be selected from a set of 12 options (left: acid, base, feed1, feed2, feed3, or harvest; and right: acid, base, feed1, feed2, feed3, or harvest) for the dual mode and seven options (acid, base, feed1, feed2, feed3, feed4, or harvest) for the single mode.

Media handling and perfusion using calibrated pumps

Calibration of pumps can be performed manually or automatically during an ongoing perfusion process. Automatic calibration is possible for flow rates above 3.5 L/d and is easily managed by entering the tubing diameter in the UNICORN $^{\text{TM}}$  control software.

#### Automated pH control

To minimize fluctuations in pH during adjustments with  $\mathrm{CO_2}/\mathrm{base}$  or acid/base, the flow rate of the acid/base pumps needs to be rigorously controlled. The ReadyToProcess WAVE<sup>TM</sup> 25 system uses combined information from the load cells, the current process pH value, the pump tubing diameter, and the acid/base molarity for calculation of the needed flow rate during the run.

Automation of process parameters in pH and DO control

The UNICORN $^{\text{TM}}$  software automatically sets the desired PID (Proportional-integral-derivative) control parameters based on Cellbag $^{\text{TM}}$  bioreactor size and gas flow set-point. The system also adapts the parameters during the run, for optimization to reach a new set-point or to maintain a current set-point.

#### **UNICORN™** software

UNICORN™ system control software consists of four modules: *Administration, Method editor, System control,* and *Evaluation*. A comprehensive help tool is also included.

#### Administration

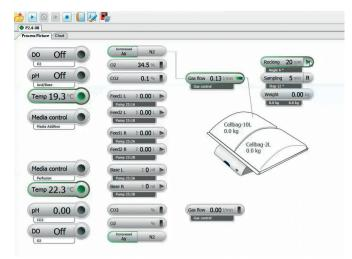
The Administration module is used to administer all functions of the UNICORN™ software. Available functions include user and email setup, controlling access to groups and network users, defining and editing system properties, database management, and logging records of usage and activity.

#### Method editor

Instructions to control a bioreactor run can be defined in a method. The *Method editor* module is used to create, edit, save, and work with methods. An existing method can be changed to simplify the editing process. Individual changes can be saved for later use on systems that have the same instrument and component configuration.

#### System control

The System control module is used to connect to the system as well as to start, view, and control a run (Fig 8). Default parameter values for an instrument can be viewed and edited in the System settings dialog before a run is started or during an ongoing run using manual instructions. It is also possible to connect to other systems.



**Fig 8.** Monitoring and controlling all aspects of the culture is managed through the user-friendly interface.

The user-friendly and intuitive *Process picture* pane enables manual interaction with the system and provides status of the run parameters. Data is shown in the process picture but can also be viewed as curves in the *Charts* tab. Curves and information about the run are saved in a database, which can be opened in the *Evaluation* module. The default view shows the curves most commonly used. The user can customize which curves to display and the color and style of the displayed curves.

#### Evaluation

In the *Evaluation* module, content of the result files can be viewed, analyzed, and compiled as reports. Reports can be customized, saved, and printed.

#### Alarms, notifications, and data logging

The UNICORN $^{\text{TM}}$  software allows easy access to all operations, data, and alarm conditions. A dynamic, graphical user interface shows the real-time status of the run, while data are automatically saved. From the UNICORN $^{\text{TM}}$  software, the system is easily configured to trigger an alarm when certain conditions are met. Individual deviation alarms can be set for all essential parameters (heating, gas flow, weight,  $O_2$ ,  $CO_2$ , pH, and DO). The regulation of alarm sensitivity and delay is defined by the user. If such an alarm condition is triggered, the part of the system generating the alarm is highlighted in the graphical user interface and an alarm dialog is displayed. The alarm dialog displays information about the alarm, such as date and time of occurrence, as well as a help text describing the cause of the alarm and how to solve the problem. The system is easily configured to send email notifications of alarms and errors.

#### Regulatory readiness

The ReadyToProcess WAVE™ 25 system is suitable for biomanufacturing of regulated products under various Quality Management Systems. The use of UNICORN™ software in a 21 CFR Part 11 and GAMP™ 5 compliant manner enables use of the system in a regulated environment. Individual user access permissions can be set and individual users are password-protected. Active processes can be locked to enable unattended operations without the risk of unauthorized interference. All records are stored in a single, unalterable database, including results and extended run documentation. Additional validation support includes comprehensive documentation on control system validation as well as IQ/OQ services. The IQ/OQ offers proven

test procedures, verifying that the equipment has been installed in accordance with system drawings and specifications. The IQ/OQ also assures that the system operates as specified in the design, satisfying functional requirements. The IQ/OQ protocols enable quality assurance and allow regulatory reviewers to verify that all functional testing of the quality critical equipment and components, including the requirements of 21 CFR Part 11, has been performed and documented.

Available validation support documentation includes:

- Detailed description of the development model used for UNICORN™ software
- 21 CFR Part 11 system assessment in checklist format
- Audit report and 21 CFR Part 11 conclusion on functionality by an external, independent expert

#### Networking capabilities

UNICORN™ 7 operates in a Windows® 10 environment, and the network ability allows real-time control from a remote or local computer. Communication is Ethernet-based and each instrument is controlled by a built-in instrument server. One database can be connected to 32 systems, and up to three instruments can be controlled simultaneously from one UNICORN™ client. Results are saved locally, in the rocker, during the run and then stored on the database server. Because results and instructions are saved locally on the embedded drives, a run can continue even in the event of a network communication failure.

Many users within biopharmaceutical and pharmaceutical operations require automation in seed train and process development. Although UNICORN™ provides the capability to control standalone WAVE™ 25 bioreactors, many users of the Emerson DeltaV™ Distributed Control System (DCS) prefer a single interface to monitor and control all unit operations together, including a WAVE™ 25 bioreactor system.

#### OPC UaGateway™

As an alternative to UNICORN™ communication, a WAVE™ 25 system can also be setup to communicate set points and monitor process values from the DeltaV™ operator station. To accomplish this, the Open Platform Communications (OPC) UaGateway™ option that comes with the WAVE™ 25 system can be used. The OPC UaGateway™ provides a more streamlined connection for process control and monitoring; it eliminates complexities associated with the Distributed Component Object Model (DCOM)-based configuration.

The architecture in Figure 9 shows a system consisting of an embedded personal computer (EPC) on the WAVE™ 25 system and a Client PC (any Windows® system) on DeltaV™.

UaGateway™ is used as data communication tunneller between the WAVE™ 25 and the DeltaV™ systems. Two OPC UaGateway™ instances are required for communication: the first instance is



Fig 9. Setup of the WAVE™ 25 Bioreactor System on a client PC with DeltaV™.

installed on the WAVE<sup>TM</sup> 25 system, the second instance goes on the DeltaV<sup>TM</sup> OPC server on the user's network. Because two OPC servers do not communicate directly according to the OPC protocol, a third-party data manager or an OPC bridge software needs to be added and configured to allow communication between the two OPC servers. Please note that UNICORN<sup>TM</sup> client license is still required to perform for the system's initial configuration and definition. It is recommended to install UNICORN<sup>TM</sup> on the OPC server on the DeltaV<sup>TM</sup> network. Please contact your local representative for further information.

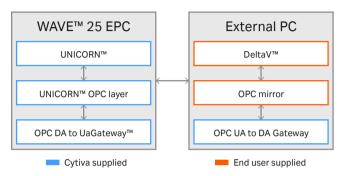
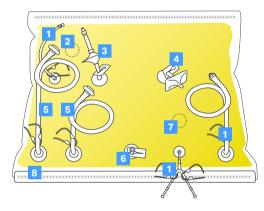


Fig 10. UaGateway™ architecture.

# Cellbag<sup>™</sup> bioreactors

Presterilized Cellbag<sup>™</sup> bioreactors are single-use bags for the noninvasive mixing of culture medium and cells during cultivation (Fig 11). Cellbag<sup>™</sup> bioreactors require no sterilization or cleaning steps. The disposable bioreactors provide a suitable environment for cell growth while minimizing the cross-contamination risk.



- Optional tubing
- Optical DO sensor embedded in bag
- 3 Air outlet filter
- 4 Air inlet filter
- 5 Inoculation/harvest lines
- 6 Needleless sampling port
- Optical pH sensor embedded in bag
- 8 Cellbag™ rod

Fig 11. Presentation of typical Cellbag™ bioreactor fittings.

The bags are manufactured from multilayer, laminated, clear USP Class VI plastics and are easily connected to the full suite of ReadyToProcess™ cell culture, purification, and fluid handling products. Table 2 shows possible combinations of Cellbag™ bioreactors and trays when culturing in single or dual mode.

Cellbag<sup>™</sup> bioreactors are available in two films: Bioclear<sup>™</sup> 10 and the low-antioxidant Bioclear<sup>™</sup> 11. For more information about Cellbag<sup>™</sup> bioreactors, see data file 28951136.

**Table 2.** Possible combinations of Cellbag™ bioreactors and trays when culturing in single or dual mode

Cellbag™ Bioreactor		Tray		
bioreactor culture size (L)* volume (L)	Single culture mode	Dual culture mode		
2	0.3 <sup>†</sup> to 1	Tray 10, Tray 20	Tray 20	
10	0.5 to 5	Tray 10, Tray 20	Tray 20	
20	1 to 10	Tray 20	Not applicable	
22	1 to 10	Tray 50	Tray 50	
50	5 to 25	Tray 50	Not applicable	

All Cellbag™ bioreactor sizes are available with internal perfusion filter for perfusion cultures and/or can be equipped with single use optical pH (pHOPT) and DO (DOOPT II) sensors.

# System specifications

System specifications are listed in Table 3.

**Table 3.** ReadyToProcess WAVE™ 25 system specifications

#### **General system specifications**

Control system		UNICORN™ 7.0.2 or	later version	
Dimensions, W × H × D	Rocker	404 × 205 × 560 mm		
	Tray 10	475 × 60 × 430 mm		
	Tray 20	740 × 70 × 480 mm		
	Tray 50	800 × 70 × 610 mm		
	Lid 10	511 × 554 × 294 mm		
	Lid 20	823 × 557 × 308 mm		
	Lid 50	881 × 686 × 326 mm		
	CBCU	276 × 117 × 360 mm		
	Pump 25	275 × 115 × 280 mn	า	
Weight	Rocker	24.0 kg		
	Tray 10	4.5 kg		
	Tray 20	7.3 kg		
	Tray 50	9.5 kg		
	Lid 10	1.7 kg		
	Lid 20	3.3 kg		
	Lid 50	3.9 kg		
	CBCU	4.8 kg		
	Pump 25	3.8 kg		
Power supply		100 to 240 V, ~ 50 to 60 Hz		
Power consum	ption	1500 VA		
Enclosure prot	ective class	IP 21		
Gas supply (pe	r CBCU)	Normal use	Fast fill	
External air sup	ply, 1.0 to 1.5 bar	1.3 L/min	3.5 L/min	
External CO <sub>2</sub> su	upply, 1.0 to 1.5 bar	0.2 L/min	0.5 L/min	
External O <sub>2</sub> supply, 1.0 to 1.5 bar		0.7 L/min	1.7 L/min	
Environment	al aspects			
Operating ambient temperature range		15°C to 32°C		
Operating humidity range		20% to 80% relative humidity (noncondensing)		

#### ReadyToProcess WAVE™ 25, rocker

Rocking speed control range <sup>1</sup>	2 to 40 rpm
Rocking angle control range <sup>1</sup>	2° to 12°
Rocking motion control range	15% to 100%
Medium weight control range	0.2 to 25 kg
Scale, absolute accuracy	± (0.050 + 1% of load) kg
Scale, left/right absolute accuracy (dual mode)	± (0.1 + 6% of load) kg
Temperature sensor	Pt100 Class A
Temperature measurement range	2°C to 50°C
Temperature measurement accuracy	± 0.3°C in the range of 15°C to 50°C within ± 5°C from calibration temperature
Temperature control range	(ambient temperature + 5°C) to 40°C
Temperature control accuracy (excl. measurement error)	± 0.2°C
Temperature set point difference (dual mode)	Max. 10°C at ambient temperature (21°C) Set point difference reduced by 1°C for each °C increase in ambient temperature (e.g., at ambient 25°C, max. set point difference is 6°C)

<sup>&</sup>lt;sup>1</sup> When cultivating in a 50 L Cellbag™ bioreactor at maximum working volume of 25 L, rocking speed and angle multiplied should not exceed 240 rpm degrees. For example, if the rocking angle is set to 12 degrees, the rocking speed should not be set higher than 20 rpm.

#### ReadyToProcess™ CBCU

•	
Gas flow control range	50 to 1000 mL/min
Total gas flow accuracy (reference flow – set point)	± (10 + 3% of read value) mL/min
Fast-fill flow	~ 3 L/min
CO <sub>2</sub> control range	0% to 15% CO <sub>2</sub>
CO <sub>2</sub> measurement accuracy at 5% CO <sub>2</sub>	$\pm$ 0.5% CO $_{\!\scriptscriptstyle 2}$ when mixed only with air/N $_{\!\scriptscriptstyle 2}$
CO <sub>2</sub> control accuracy (versus set point)	± 0.4% CO <sub>2</sub>
O <sub>2</sub> control range	0% to $50%$ O <sub>2</sub> when mixed with N <sub>2</sub> , 21% to $50%$ O <sub>2</sub> when mixed with air
${\sf O}_2$ measurement accuracy	$\pm$ (0.6% + 1% of read value) % O $_2$ within 0% to 50% O $_2$ when mixed only with air/N $_2$
O <sub>2</sub> control accuracy (versus set point)	± 0.6% O <sub>2</sub>
pH measurement range	pH 4.5 to 8.5
pH control range	pH 6.0 to 8.0
pH measurement accuracy	± 0.05 pH within ± 0.25 pH from offset calibration pH ± 0.1 pH within 0.25 to 0.5 pH from offset calibration
pH control accuracy (versus set point)	± 0.05 pH
DO measurement range	0% to 250% air saturation
DO measurement accuracy	± 5% air saturation (excl. atmospheric pressure variations)
DO control range	0% to 100% air saturation
ReadyToProcess™ Pump 25	

Pump flow rate range	0.1 to 144 L/d (0.07 to 100 mL/min)
Pump flow accuracy	± (0.1 + 5% of read value) mL/min after calibration
Accumulated pumped volume accuracy	± 10% of measured volume
Supported tubing dimensions	i.d. 0.5 to 4.8 mm (1/50" to 3/16") wall thickness: 1.6 mm (1/16")

<sup>&</sup>lt;sup>†</sup> Cellbag<sup>™</sup> bioreactors with optical sensors require 300 mL minimal working volume. Depending on application and configuration, it might be possible to cultivate below the recommended minimum volume. However, it is highly recommended to stay above this volume for applications that require high agitation and pH and DO control. The temperature, pH, and DO sensors need to be submerged in liquid throughout the complete rocking cycle to function correctly.

# **Applications**

ReadyToProcess WAVE™ 25 is designed for a variety of cell culture applications involving mammalian, insect, and plant cells:

- · Batch culture
- Fed-batch culture
- · Perfusion culture
- · Cultivation of adherent cells

# Ordering information

Product	Description	Product code
ReadyToProcess WAVE™ 25	Rocker	28988000
ReadyToProcess™ CBCU pH	Gas flow/mix and pH	29044213
ReadyToProcess™ CBCU DO	Gas flow/mix and DO	29044216
ReadyToProcess™ CBCU Full	Gas flow/mix, pH, and DO	29044081
ReadyToProcess™ Pump 25	Pump	29032003
UNICORN™ 7 WrkStn pure-BP-exp	License	29128116
UNICORN™ 7 Remote	License	29115426
UNICORN™ 7 Dry	License	29115427
UNICORN™ 7 Evaluation Classic	License	29115456
UNICORN™ 7.0.2 DVD pack	Media (no license)	29195162
OPC DA to UaGateway™ Converter	Software	29292362
OPC UA to DA Tunneller	Software	29292368
ReadyToProcess™ - Gateway 1.0.1	Software	29624386
Tray 10	_	29044472
Tray 20	_	29044473
Tray 50	_	29044474
Lid 10	_	29483646
Lid 20	_	29483647
Lid 50	_	29483648
Filter heater*	_	29044471
Bag sensor adaptor 2.5 m assembly <sup>†</sup>	Fiber cable for pH and DO control	28984189
Tube kit CBCU	1	29112187
Adjustable foot wrench <sup>‡</sup>	1	29112525

$\ensuremath{^{\star}}$ One delivered with the rocker, additional needed for dual functionality.
--

<sup>†</sup> Depending on configuration, one or two fiber cables are delivered with the CBCU unit.

Related literature	Product code
UNICORN™ 7.0.2 Manual Package	29191514
OPC UaGateway™ Manual	29278101
UNICORN™ OPC Manual	29110887
UNICORN™ 7 software, data file	29135786
UNICORN™ 7 Academia Package	29203853
UNICORN™ 7 Process Development Package	29203854
UNICORN™ 7 Manufacturing Package	29203855
Disposable Cellbag™ bioreactors for WAVE Bioreactor™ systems, data file	28951136
Validation Support File UNICORN™ 7.0	28962650
ReadyToProcess WAVE™ 25, site preparation guide	29056702
ReadyToProcess WAVE™ 25, operating instructions	29009597
ReadyToProcess WAVE™ 25, system handbook	29009598

#### cytiva.com/upstream

For local office contact information, visit cytiva.com/contact

Cytiva and the Drop logo are trademarks of Life Sciences IP Holdings Corp. or an affiliate doing business as Cytiva. Bioclear, Cellbag, ReadyToProcess, ReadyToProcess WAVE, UNICORN, WAVE, and WAVE Bioreactor are trademarks of Global Life Sciences Solutions USA LLC or an affiliate doing business as Cytiva.

DeltaV is a trademark of Emerson Electric Co. GAMP is a trademark of International Society for Pharmaceutical Engineering, Inc. UaGateway is a trademark of Unified Automation GmbH. Windows is a registered trademark of Microsoft Corporation. Any other third-party trademarks are the property of their respective owners.

Any use of UNICORN is subject to Cytiva Standard Software End-User License Agreement for Life Sciences Software Products. A copy of this Standard Software End-User License Agreement is available on request.

UNICORN 7: © 2009-2022 Cytiva.

Cellbag bioreactors with integrated optical sensors are sold under a sublicense from Sartorius Stedim Biotech under US patent numbers 6,673,532, 7,041,493, and/or its foreign equivalents. © 2018–2022 Cytiva



<sup>\*</sup> One delivered with the rocker.